

HSNC University, Mumbai

(A State Cluster University)

INSTRUCTION FOR ONLINE ADMISSION

Guidelines

Dear User,

We are pleased to welcome you as a new member of HSNCU Family. We feel honoured that you have chosen us for your educational needs.

Three Simple Steps to Enroll:

- 1. Click on the link provided in the email.
- · 2. Set a password of your choice.
- 3. The Digital Journey with Instafeez Begins.

Click Here To Set password

Click here to reset your new password

Incase the link below doesnt open write to us on hsnc@admissiondesk.org.

Also please note you are required to complete your fees payments till the last date mentioned in the merit list to secure your admission. Further note that admission is provisional and subject to verification of documents which will be informed to you at the later stage.



ENROLL NOW

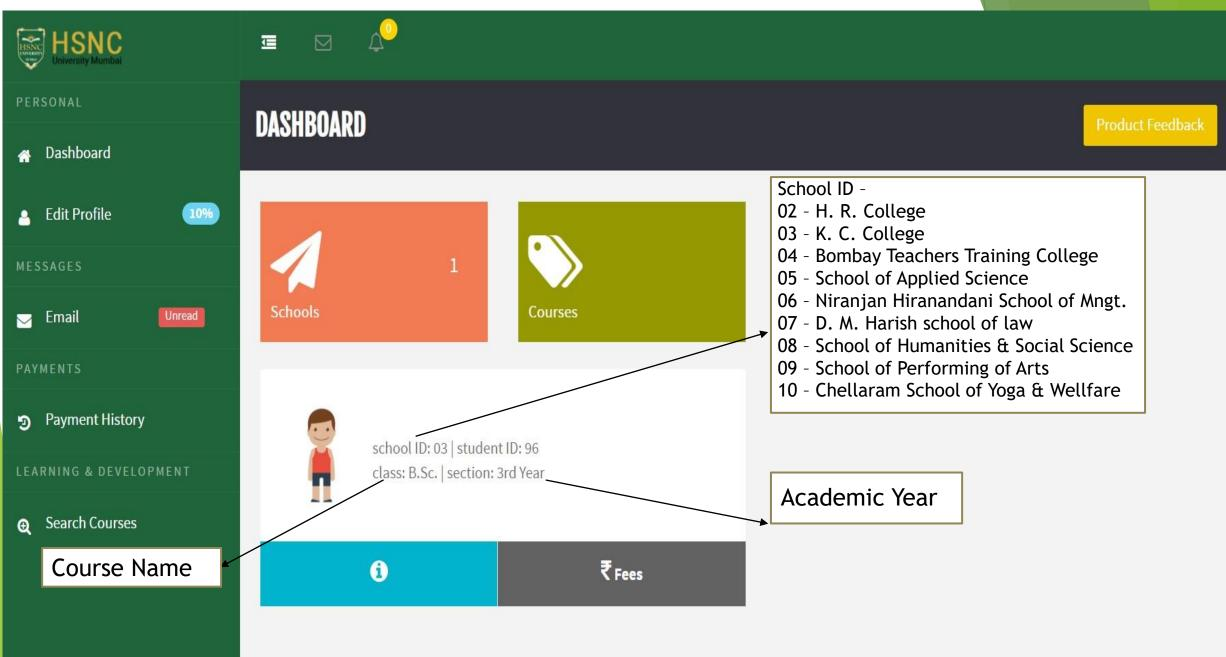
Re-confirm your new password.

••••••

•••••

Enroll

Set your new password here.





MESSAGES

Email

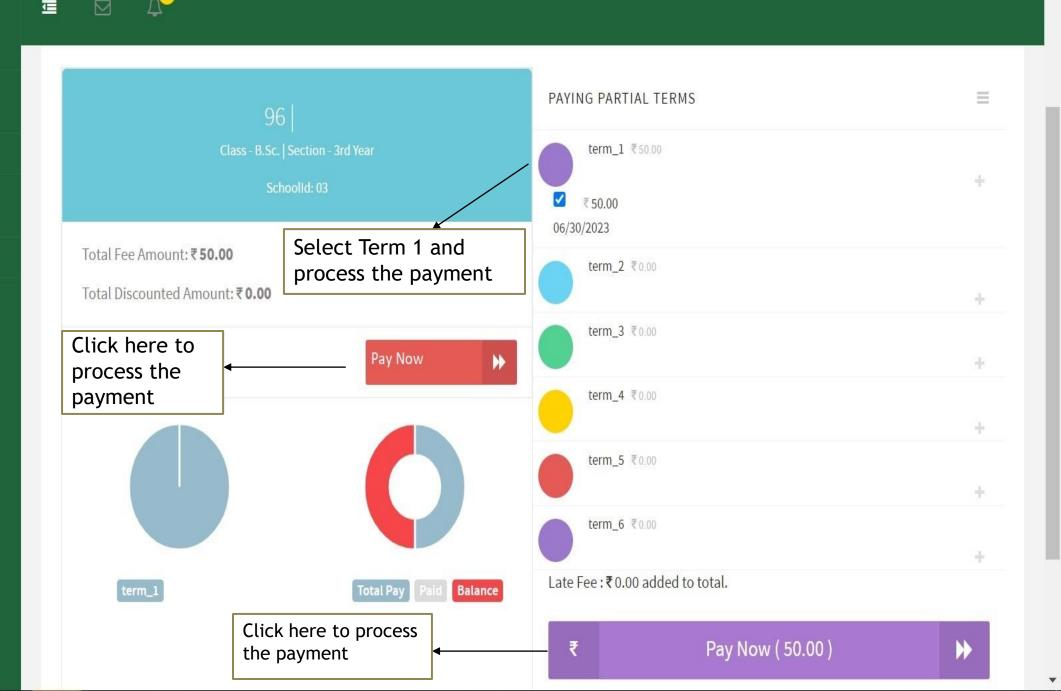
Unread

PAYMENTS

Payment History

LEARNING & DEVELOPMENT

● Search Courses

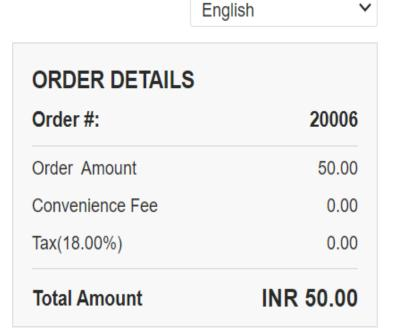


HSNC AdmissionDesk

96

Kindly update all the information correctly and proceed with the payment.





☐ My Billing and Shipping address are different

Please update the payment information and process the payment.

Payment Information Credit Card > We Accept: RuPay VISA **Debit Cards** Card Number **Net Banking** Expiry Date CVV Paytm Month ✓ Year (Wallet) I agree with the Privacy Policy by proceeding with this payment. Wallet INR 50.00 (Total Amount Payable) UPI Make Payment Cancel **NEFT / RTGS EMI Options**









PERSONAL

♠ Dashboard

Edit Profile



MESSAGES

Email



PAYMENTS

9 Payment History

LEARNING & DEVELOPMENT

⊚ Search Courses

MY PAYMENT HISTORY

PAYMENT HISTORY - DETAILS:

#	Payment Title / Date	Payment Description	Student ID	Student	Fee (Rs)	Late Fee (Rs)	Trans Fee (Rs)	Service Tax	Total (Rs)	Status	Receipt
1	Institute fees - 6/15/23 6:13 PM	paid through Online	96		50	50			100	authorized	Receipt

Download the receipt from here.

Payment Receipt

,-() Ph.No:

RECEIPT VOUCHER

Received From:

Class / Sec / Admission ID: B.Sc.-3rd Year-

Parent Details:

Address:

Phone:

Receipt Number: 20006

Reference Number: **112911819455** Receipt Date: **15/06/2023 6:13 PM**

Status: Paid

SI#	Description	Fee Types/Terms		Fee (₹)	Total (₹)
1	paid through Online	term_1 - term_1	₹50	50.00 Late Fee : 50.00	100.00

- Sub Total amount : ₹100.00
- Internet Handling Charges ₹
- Service Tax ₹
- Swachh Cess₹
- Krishi Cess₹
- Grand Total:₹100.00



Guidelines for Merit List and Fees Payment

For Merit List, Kindly visit HSNC university website or respective College website.

Students can secure the admission as per their name / registration number as appeared in the merit list and make the fees payment. However, They can still be hopeful and wait until the forthcoming Merit lists.

In the situation where the student has already secured their admission from the earlier merit list, if they wish to cancel the admission from their respective course / college and take a fresh admission in the same university. In such scenario, The student will to make the fresh payment for the new admission and the previous fee payment will be refunded post deduction of Rs. 2000 (as a cancellation fee).

Student will receive the fees payment link on their registered email id and contact number.

All the application will processed as FIRST COME FIRST SERVE basis.

Students need to follow the guidelines for the payments.

Admission will be subjected to physical verification from the college.

Kindly connect with the respective college for any further clarifications in the terms of missing documentations.



HSNC University, Mumbai

(A State Cluster University)

For any queries write to us at

Call- 022-69432222 / 9930003151

hsnc@admissiondesk.org